

Dynamic Funds* Invest with advice.





Longevity and Retirement

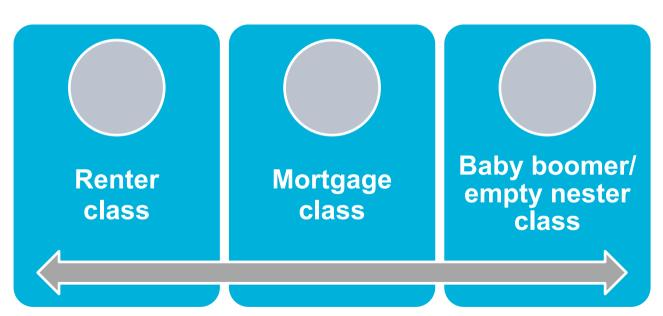
Oscar Belaiche

Senior Vice President & Portfolio Manager



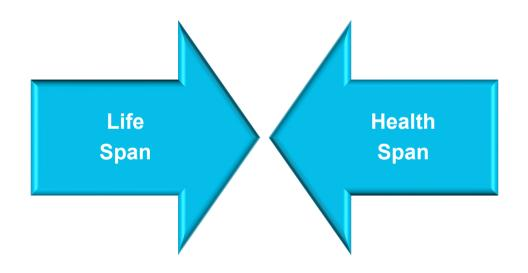
What's Happening?

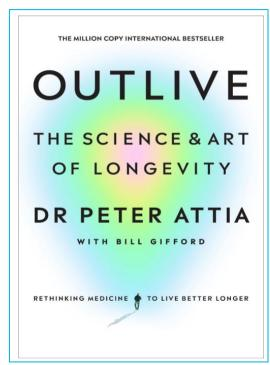
Demographics





Retirement Determinants







"Live Long and Prosper" - Optimizing your Health Span





The Business of Aging Well

Are you fit for your age? Test yourself with these exercises:

- Aerobic fitness: 12-minute run or 1-mile walk
- Upper body strength: push-up
- Core muscular endurance: side plank
- Mobility and stability: no hands get-up







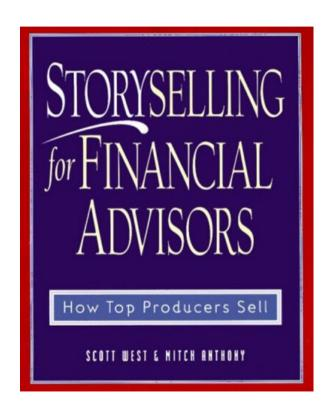
Win-Win

Healthier in retirement – less spending on:

- Caregivers
- Nursing/retirement homes
- Other services

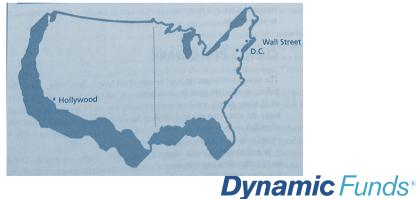


Left Brain vs Right Brain Approach with Clients





The Metaphoric Map of the Brain



Looking Favourable for Equity Income




"FIREUM" Scenario

Market broadening taking place:



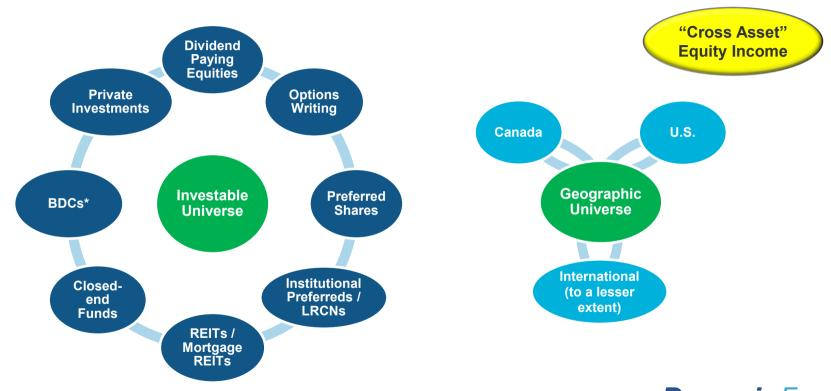


Dynamic Retirement Income Fund - 3 Year Anniversary





Dynamic Retirement Income Fund - Strategy



^{*} Business development companies

Dynamic Retirement Income Fund

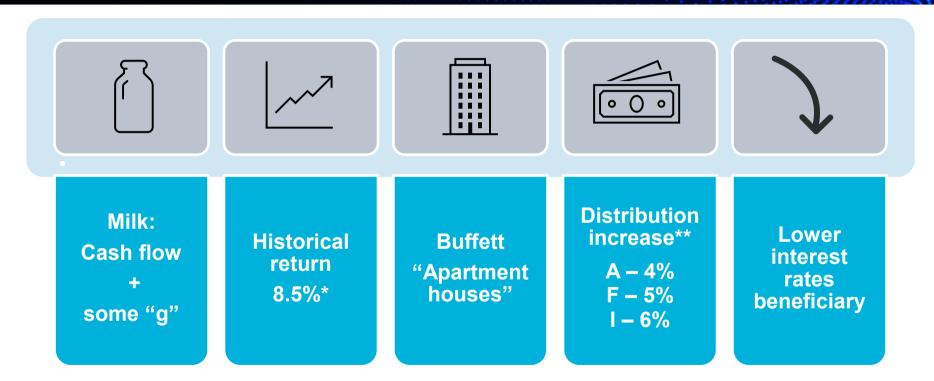
Dynamic Retirement Income Fund	Monthly Distribution per unit	Fund Codes
Α	\$0.03651	2514
F	\$0.04550	2515
FH (USD)	\$0.04158	2518
H (USD)	\$0.03217	2517
L	\$0.05419	2519



Dynamic Active Retirement Income Fund	Monthly Distribution per unit
DXR	\$0.0870



Why Own Dynamic Retirement Income Fund?



^{*}Since inception return as of March 31, 2024, Fund launch on January 29, 2021



^{**}Distribution increases took effect on March 28, 2024

Important Information

ADVISOR USE ONLY

This presentation has been prepared by Scotia Global Asset Management and is provided for information purposes only. Views expressed regarding a particular investment, economy, industry or market sector should not be considered an indication of trading intent of any of the mutual funds managed by Scotia Global Asset Management. These views are not to be relied upon as investment advice nor should they be considered a recommendation to buy or sell. These views are subject to change at any time based upon markets and other conditions, and we disclaim any responsibility to update such views. To the extent this document contains information or data obtained from third party sources, it is believed to be accurate and reliable as of the date of publication, but Scotia Global Asset Management does not guarantee its accuracy or reliability. Nothing in this document is or should be relied upon as a promise or representation as to the future.

Scotia Global Asset Management is a business name used by 1832 Asset Management L.P., a limited partnership, the general partner of which is wholly owned by Scotiabank. Dynamic Funds® is a registered trademark of The Bank of Nova Scotia, used under license by, and is a division of, 1832 Asset Management L.P. © Copyright 2024 The Bank of Nova Scotia. All rights reserved.

Series A units are available for purchase to all investors, while Series F units are only available to investors who participate in eligible fee-based or wrap programs with their registered dealers. Differences in performance between these series are primarily due to differences in management fees and fixed administration fees. Performance results for Series F units may also appear higher than for Series A units as the management fee does not include the trailing commission. Commissions, trailing commissions, management fees and expenses all may be associated with mutual fund investments. Please read the prospectus before investing. The indicated rates of return are the historical annual compound total returns including changes in unit values and reinvestment of all distributions does not take into account sales, redemption or option changes or income taxes payable by any security holder that would have reduced returns. Mutual funds are not guaranteed, their values change frequently and past performance may not be repeated.

